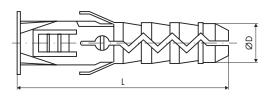


For non-structural multi-point fastening of statically loaded building elements in substrates made of: concrete, solid brick, ceramic blocks, in combination with screws.

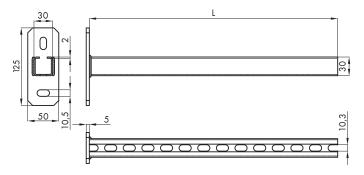


#### Dimensions [mm]

Model	ØD	L
12 x 60	12	60
14 x 70	14	70



Mounting console for use in support structures, galvanised steel, welded construction.



### Dimensions [mm]

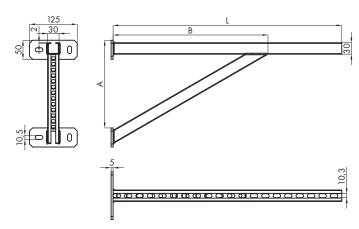
Model	L	Supporting profile [type]	
T 300	300	FT30	
T 500	500	FT30	
T 750	<i>7</i> 50	FT30	

# Mounting console with bracket

## **TKO**



Mounting console with its support, for use in high-strength support structures, galvanised steel, welded construction.



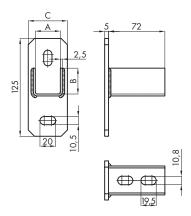
#### Dimensions [mm]

Model	L	Α	В	Supporting profile [type]
TKO 500	500	230	400	FT30
TKO 600	600	230	400	FT30

## Cantilever arm



The support of mounting profile base, used in the formatting of supporting structures, galvanised steel, welded construction.



#### Dimensions [mm]

Model	Α	В	С	Supporting profile [type]
FT 30	32	31	50	FT30
FT 40	43	42	60	FT40